# Technical data sheet for BENCH TOPS 900mm

BT8900-CB, BT8900-LS, BT8900-RB







BT8900-RB

- Heavy-duty construction
- Cabinet Base, Leg Stand or Refrigerated Base
- Stainless steel exterior
- Easy clean
- Fully modular
- Low back models (BTL) available

## **Overall Construction**

#### WORK BENCH

- 3.5mm thick compound work surface
- 1.5mm 304 stainless steel top
- 2.0mm galvanised steel backing
- Welded 1.5mm stainless steel bull nose
- Splashback and side panels 1.2mm stainless steel

#### CABINET BASE (SUPPLIED AS -CB MODEL)

- Modular for suite matched finish
- Double skin 0.9mm stainless steel interior and exterior
- GN 1/14 position racking kit
- 63mm dia. heavy-duty 1.2mm stainless steel legs with adjustable feet

#### LEG STAND (SUPPLIED AS -LS MODEL)

- Modular for suite matched finish
- 63mm dia. heavy-duty 1.2mm stainless steel legs with adjustable feet
- Framed stand shelf with 0.9mm stainless steel finish
- Quick assembly design (no tools required)

#### Refrigerated Base (supplied as –RB model)

- Self contained suite matched modular base
- Ventilated system with R134a refrigerant
- -2° to + 8°C temperature (Tropical Climate rated)
- Two GN 1/1 drawers
- 100mm deep pan capacity
- Heavy-duty European telescopic drawer guides
- Magnetic drawer gaskets (replaceable without tools)
- 50mm fully foamed CFC free insulation
- 304 stainless steel exterior and interior
- Anti-corrosion treated evaporator
- No condensate drain required
- 63mm dia. heavy-duty 1.2mm 304 stainless steel legs with adjustable feet
- Condensing unit removable through front of unit for service
- Easy clean interior
- Digital control electronic thermostat
- Automatic defrost
- Automatic evaporation of defrost water
- -2° to +8°C temperature range



# Technical data sheet for **BENCH TOPS** 900mm

## **Waldorf** OO SERIE

### Specifications

## DIMENSIONS

All models Width 900mm Depth 805mm Height 915mm Incl. splashback 1130mm Incl. low back 972mm

#### NETT WEIGHT

Cabinet Base models 88kg

Leg Stand models 70kg **Refrigerated Base models** 116kg

#### PACKING DATA

Cabinet Base models 1.02m3, 153kg Width 945mm Depth 870mm

## Height 1260mm

Leg Stand models 0.54m3, 120kg Width 945mm Depth 870mm Height 665mm

#### **Refrigerated Base models** 1.02m3, 181kg

Width 945mm Depth 870mm Height 1260mm

## **REFRIGERATED BASE**

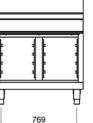
Туре Ventilated system Refrigerant R134a (160grams) **Climate classification** T – tropical **Electrical connection** 220-240Vac, 50Hz, 1.8A, 1P+N+E 3 pin 10A plug cordset fitted

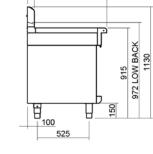
## **OPTIONS AT EXTRA COST**

Castors Plinth mounting

# BT8900-CB, BTL8900-CB





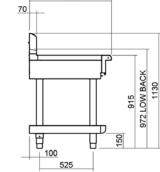


805

70

#### BT8900-LS, BTL8900-LS Leg Stand



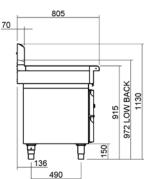


805

### BT8900-RB, BTL8900-RB **REFRIGERATED BASE**



BT8900



## MOFFAT

Australia www.moffat.com.au New Zealand www.moffat.co.nz

#### Australia **Moffat Pty Limited**

Victoria/Tasmania 740 Springvale Road Mulgrave, Victoria 3170 Telephone 03-9518 3888 Facsimile 03-9518 3833 vsales@moffat.com.au

New South Wales Telephone 02-8833 4111 nswsales@moffat.com.au

South Australia Telephone 03-9518 3888 vsales@moffat.com.au

Queensland Telephone 07-3630 8600 qldsales@moffat.com.au

Western Australia Telephone 08-9202 6820 bgarcia@moffat.com.au

New Zealand **Moffat Limited** 

Christchurch Telephone 03-389 1007 sales@moffat.co.nz

Auckland Telephone 09-574 3150 sales@moffat.co.nz





Quality Management Standard Designed and manufactured by

MOFFAT

ISOgooi All Waldorf products are designed and manufactured by Moffat using the internationally recognised ISOgooi quality management system, covering design, manufacture and final inspection, ensuring consistent high quality at all times.

In line with policy to continually develop and improve its products, Moffat Limited reserves the right to change specifications and design without notice.

Printed in China © Copyright Moffat Limited Moffat/1135/06.09



