

Convotherm 4 easyDial Combi Steamer C4EBD20.20C ELECTRIC BOILER 40 x 1/1GN or 20 x 2/1GN

- Boiler system
- ACS+ (Advanced Closed System +) operating modes: Steam, Combi-steam, Convection
- ACS+ Extra Functions:
 - Crisp&Tasty 5 moisture-removal settings
 - BakePro 5 levels of traditional baking
 - HumidityPro 5 humidity settings
 - Controllable fan 5 speed settings
- easyDial: all functions can be set on one operating level
- ConvoClean fully automatic cleaning system
- HygienicCare
- USB port integrated in the control panel
- TriColor indicator ring indicates the current operating status
- Steam generated by high-performance boiler outside the cooking chamber
- Right-hinged appliance door





- ACS+ operating modes:
 - Steam (30-130°C) with guaranteed steam saturation
 - Combi-steam (30-250°C) with automatic humidity adjustment
- Convection (30-250°C) with optimised heat transfer
- HygienicCare: safety through antibacterial surfaces
 - easyDial control panel
- Door handle and recoil hand shower
- easyDial user interface:
- Central control unit, Convotherm Dial (C-Dial)
- Digital display
- Regenerating function regenerates products to their peak level
- 99 cooking profiles containing up to 9 steps
- Multi-point core temperature sensor
- Door handle with safety latch
- Built-in preheat bridge
- RS232 and RS485 interface
- Data storage for HACCP figures
- Preheat and Cool down function
- ConvoClean fully automatic cleaning system, including optional single-measure dispensing

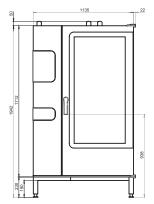
Options

- Steam and vapour removal (built-in condensation hood)
- Grill model with grease collection
- Marine model
- Ethernet / LAN interface
- Available in various voltages
- Sous-vide sensor, with external socket
- Core temperature sensor, with external socket

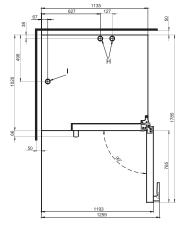


Convotherm 4 easyDial Combi Steamer C4EBD20.20C ELECTRIC BOILER 40 x 1/1GN or 20 x 2/1GN

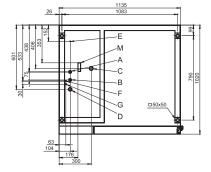
Front view



View from above with wall clearances



Connection positions in appliance floor



- **A** Water connection (for boiler)
- **B** Water connection (for cleaning, recoil hand shower)
- **C** Drain connection DN 50
- D Electrical connection
- E Equipotential bonding
- F Rinse aid connection
- **G** Cleaning agent connection
- H Air vent Ø 50 mm
- I Ventilation port Ø 50 mm
- M Safety overflow 80 mm x 25 mm

	.,
DIMENSIONS	
Width	1135 mm
Depth Height	1020 mm 1942 mm
Weight	349 kg
PACKED DIMENSIONS Width	1410 mm
Depth	1410 mm
Height	2150 mm n) 397 kg
Weight (including cleaning system Safety clearances*	_
Rear Right	50 mm 50 mm
Left (larger recommended for serv	
Top (for ventilation)	500 mm
*Heat sources must lie at a minimum di appliance.	stance of 500 mm from the
INSTALLATION REQUIREMENTS For precise installation instruction	s please refer to the units
installation manual	
Max. number of food containers	
Shelf distance GN 1/1 (with standard loading tro	68mm llev) 40
GN 2/1 (with standard loading tro	lley) 20
Max. loading weight GN 1/1 / 60 Per combi steamer	0 x 400 180 kg
Per shelf	15 kg
ELECTRICAL SUPPLY 3N~ 400V 50/60Hz (3P+N+E)	
Rated power consumption	67.3 kW
Rated current Fuse	97.3 A 100 A
RCD (GFCI), frequency converter	Type A
(singlephase)	(recommended), type B/F (optional)
Special voltage options available on red Connection to an energy optimisation	quest.
WATER CONNECTION	system as standard.
Water supply	and a set of the state of the set
2 x G 3/4" permanent connection, connecting pipe (min. DN13 / 1/2'	
Flow pressure	150 - 600 kPa (1.5 - 6 bar)
Appliance drain Drain version	Permanent connection
	ded) or funnel waste trap) (min. internal Ø: 46 mm)
Slope for waste-water pipe	min. 3.5% (2°)
WATER QUALITY	
Drinking water Total hardness	
Cleaning, recoil hand	4-20 °dh / 70-360 ppm / 7-35 °TH / 5-25 °e
shower, boiler Properties	7-35 TH7 5-25 e
pH	6.5 - 8.5
Cl- (chloride) Cl2 (free chlorine)	max. 60 mg/l max. 0.2 mg/l
SO4 ² - (sulphate) Fe (iron)	max. 150 mg/l max. 0.1 mg/l
Temperature	max. 40°C
Electrical conductivity	min. 20 µS/cm
EMISSIONS Heat output	
Latent heat	11000 kJ/h / 3.06 kW
Sensible heat	
Waste water temperature	14100 kJ/h / 3.92 kW max. 80 °C

MOFFRT®

Australia moffat.com.au

New Zealand moffat.co.nz

Australia Moffat Pty Limited

Victoria/Tasmania 740 Springvale Road Mulgrave, Victoria 3170 Ph 03-9518 3888 Fax 03-9518 3833 vsales@moffat.com.au www.moffat.com.au

New South Wales Ph 02-8833 4111 nswsales@moffat.com.au

South Australia Ph 03-9518 3888 vsales@moffat.com.au

Queensland Ph 07-3630 8600 qldsales@moffat.com.au

Western Australia Ph 08-9202 6820 bgarcia@moffat.com.au

New Zealand Moffat Limited

Christchurch 45 Illinois Drive Izone Business Hub Rolleston 7675 New Zealand Telephone +64 3-983 6660 Facsimile +64 3-983 6660 sales@moffat.co.nz

Auckland Ph +64 9-574 3150 sales@moffat.co.nz

In line with policy to continually develop and improve its products, Moffat Limited reserves the right to change specifications and design without notice.

© Copyright Moffat Ltd AN.CON.S.1702



max. 70 dBA

an Ali Group Company

Noise during operation

G R O U P The Spirit of Excellence